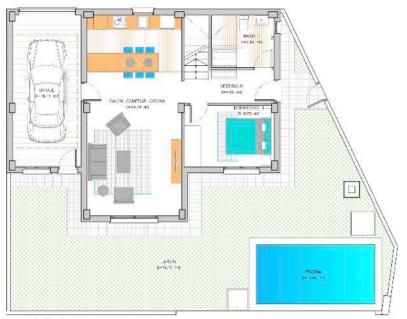
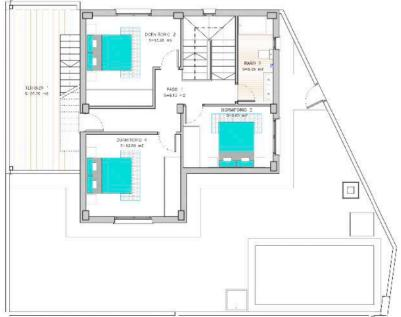
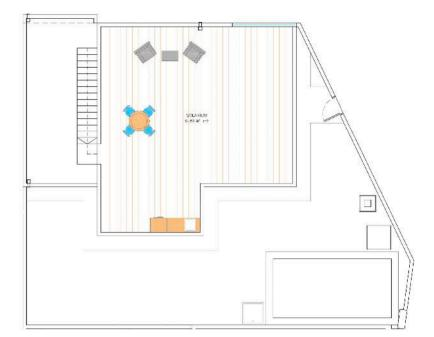
Vivienda 4.4



Planta Baja








Planta Solarium

		SUPERFICIE UTIL	SUPERFICIE CONSTRUIDA
VIVENDA 4.4	FLANTA BAJA	54.30 m2	60.852
	PLANTA PRIMERA	60.50 m2	58.10 m2
	TOTAL VIVIENDA	104.80 m2	118.95 m2
	GARAJE	18.10 m2	20.00 m2





PARCELA 4.4: 184,30 m2

